Loneliness, Individualism, and Urbanization in Europe

Christopher Swader, Tatiana Karabchuk Laboratory for Comparative Social Research National Research University – Higher School of Economics



loneliness



social isolation



What do we know?

- Psychology. Link between loneliness and depression (also in our data)
- Sociology. More lonely: Teens and the elderly, immigrants, materialists. Religion, internet-> ambivalent.
- Loneliness in Russia: urbanism and individualism. The city determinants of loneliness are different (values matter, but ambivalently)
- These urban and individualist effects need to be more broadly tested

Research Question

 Do urbanization (modernization) and individualism (culture) matter, in addition to objective social isolation, in predicting loneliness?

Scientific Contributions

- Highlighting the role of individualism in relation to subjective loneliness outcomes.
- Illustrating the links between such individualism and levels of urbanization.
- Providing insight on the differentiation in loneliness outcomes in Europe. Further studies can look at of reasons for this.
- Motivating further in-depth studies of loneliness as a distinctly sociological phenomenon.
 Loneliness is arguably even more innately 'sociological' than is happiness.

Hypotheses

 Urbanization will predict greater loneliness, but these effects will be usurped by individualism (alone and as an interaction with social isolation).

Individualism is a mechanism for the urbanism effect. But in which direction?

'Social Nature' Hypothesis:

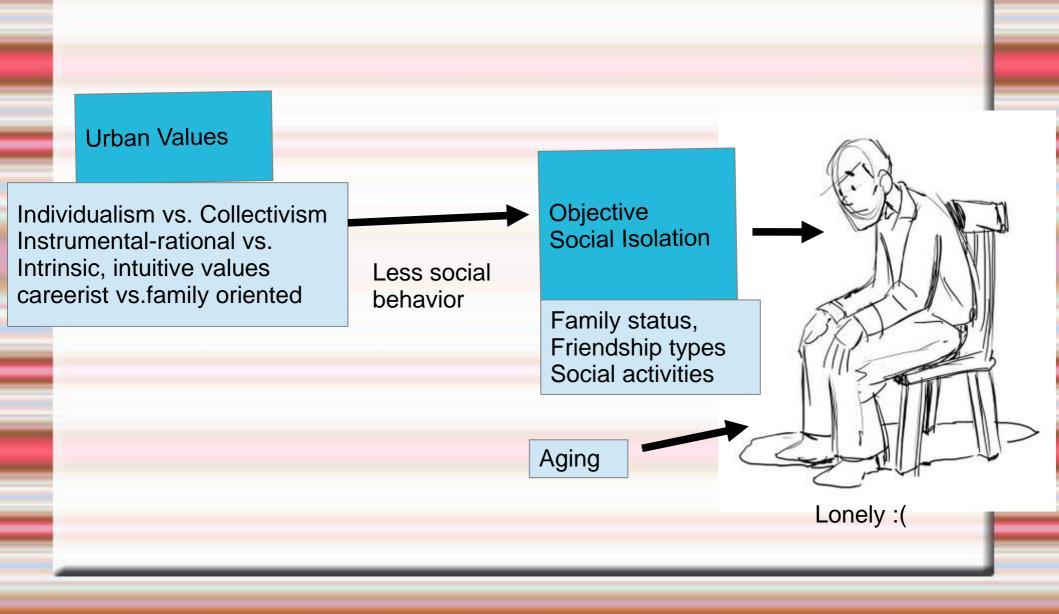
Individualism \rightarrow self-centric behavior amid social needs \rightarrow enhanced loneliness

and

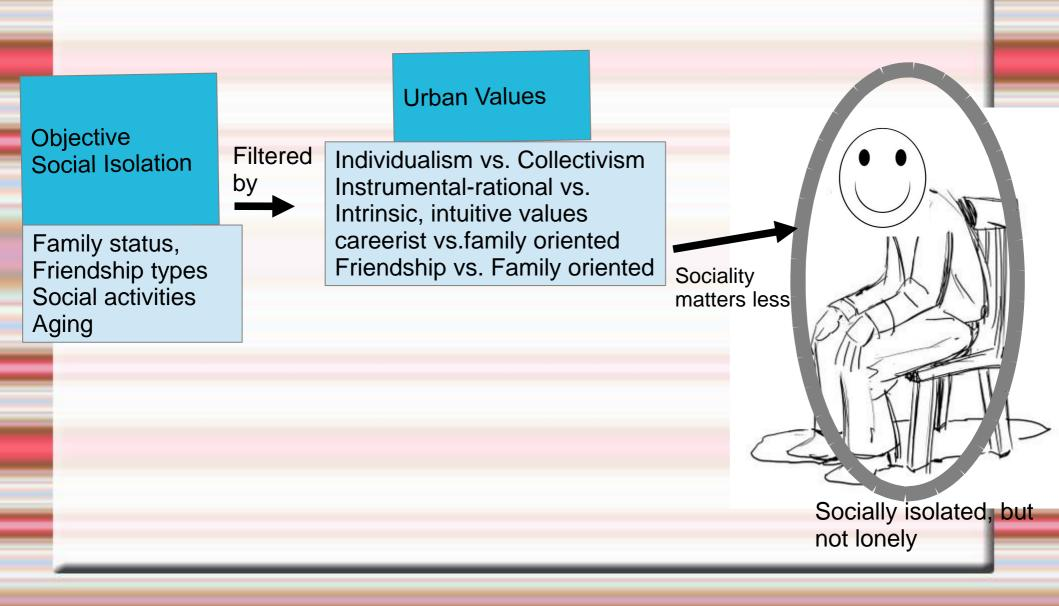
Blase Hypothesis:

Individualism \rightarrow less valuation of social relations \rightarrow less loneliness

Social Nature?



Blase' Attitude?



Methods

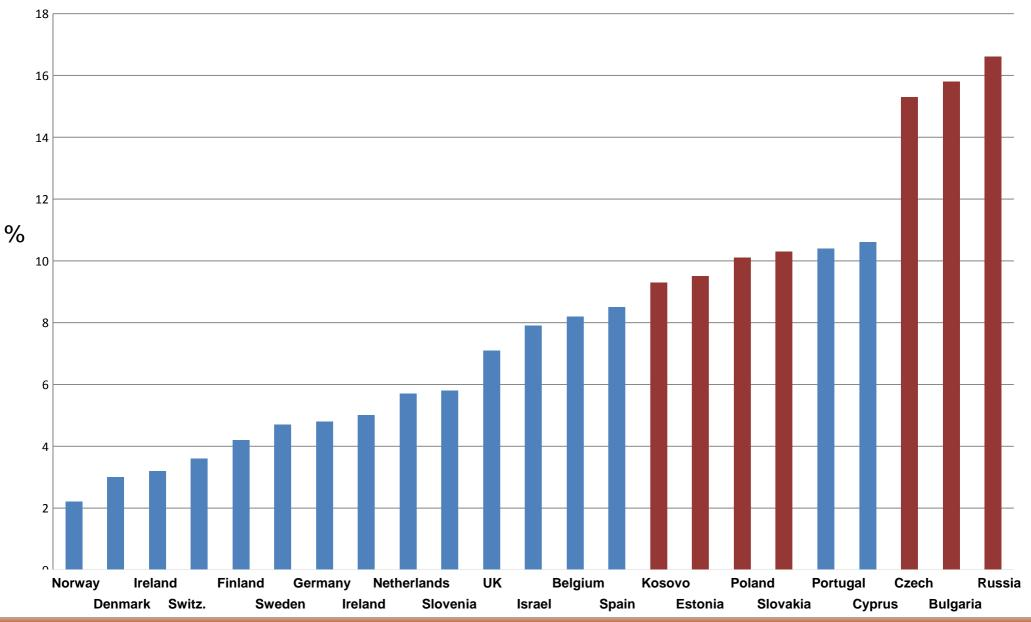
 ESS 2006, 2010, <u>2012</u>. Modules that include loneliness question.

- Max country sample ~ 23
- Multi-level logistic regression model

% of very lonely people

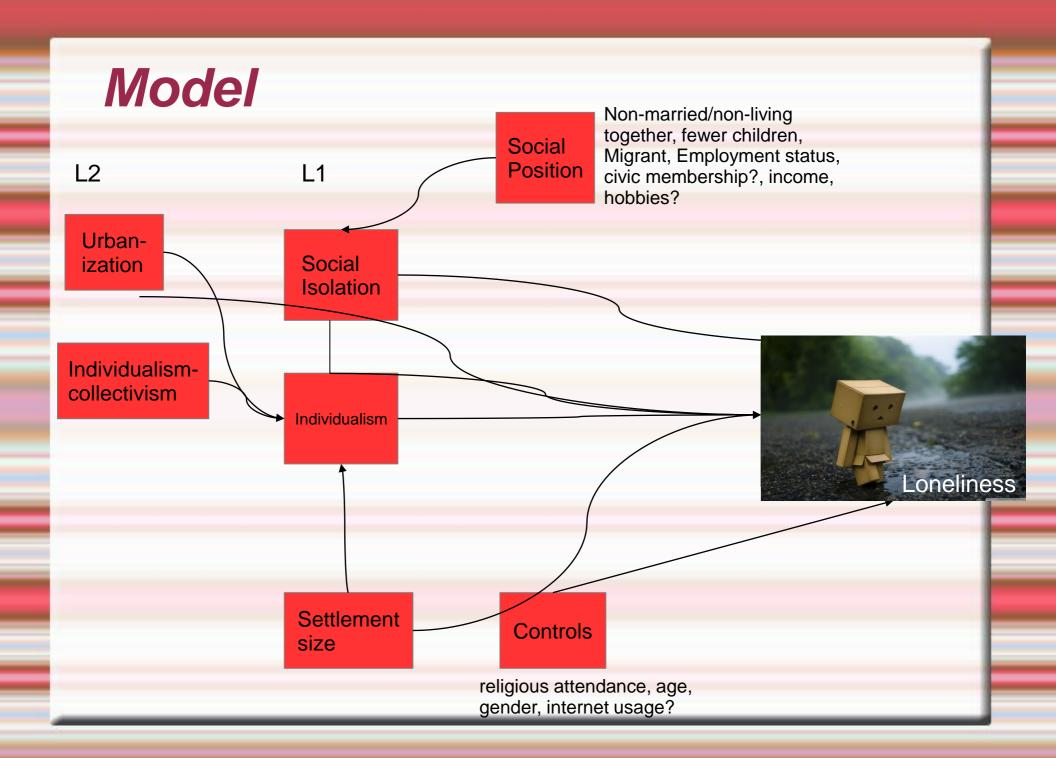
Red: post-socialist

"felt lonely in the past week" (all or almost all the time or most of the time)



Key Operationalizations

- Loneliness: 2 versions
- Social isolation: 2: with how many people intimate discussions vs. amount of social meetings
- Individualism: Important to make own decisions and be free, L2 mean
- Urbanization: L2 % living in city, L1 settlement size of respondent

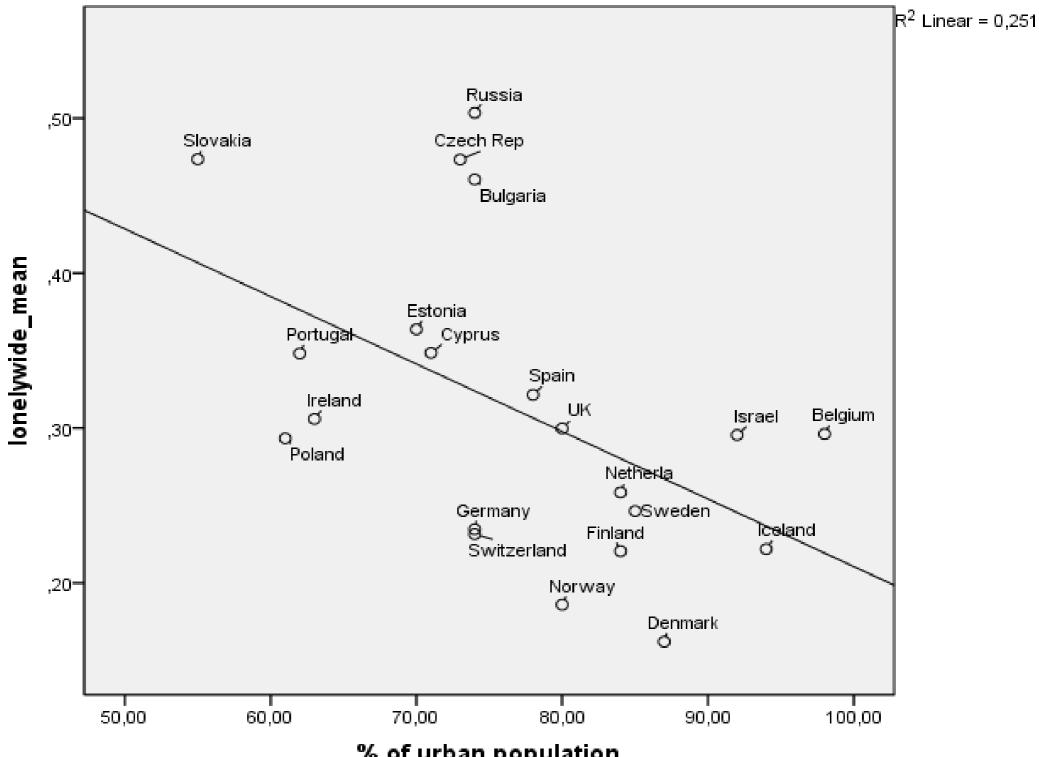


L1 Correlations

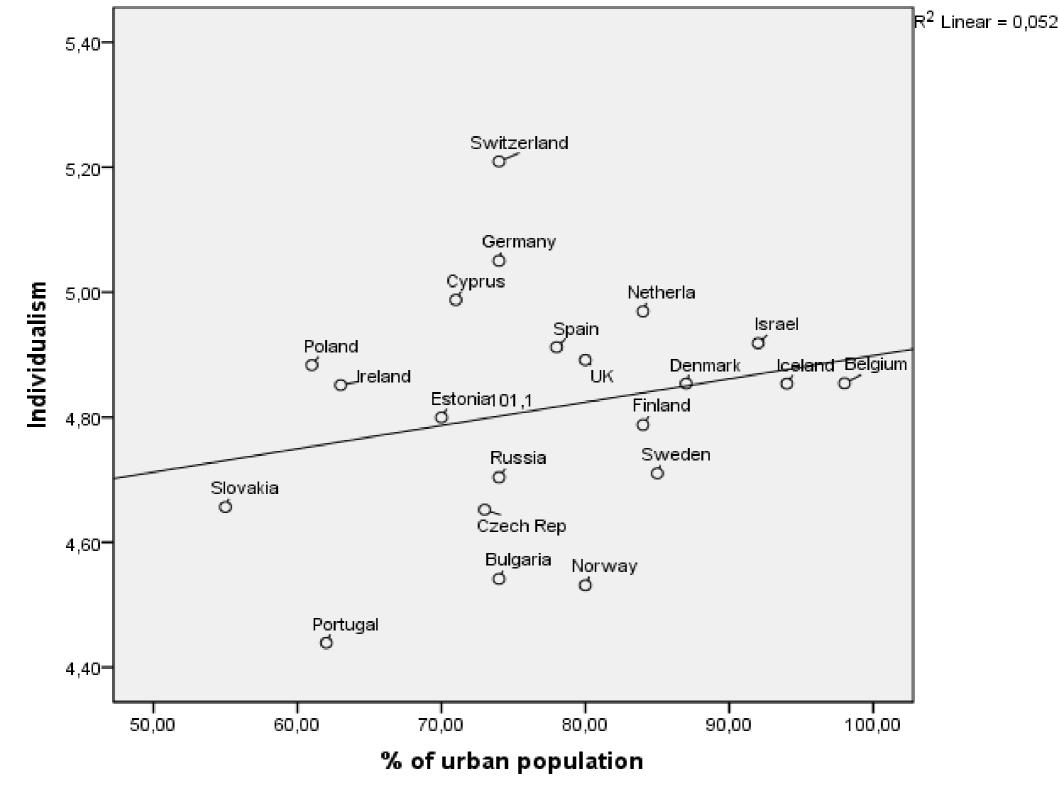
+ (more lonely): females, older, religious attendance, <u>collectivists</u>, big city, fewer intimate discussants, fewer social meetings, widowed, divorced, poorer, child out of home (vs. no children or children at home), not self employed, unemployed, permanently disabled/sick, retired, minority ethnic groups (but not noncitizens, born out of country)

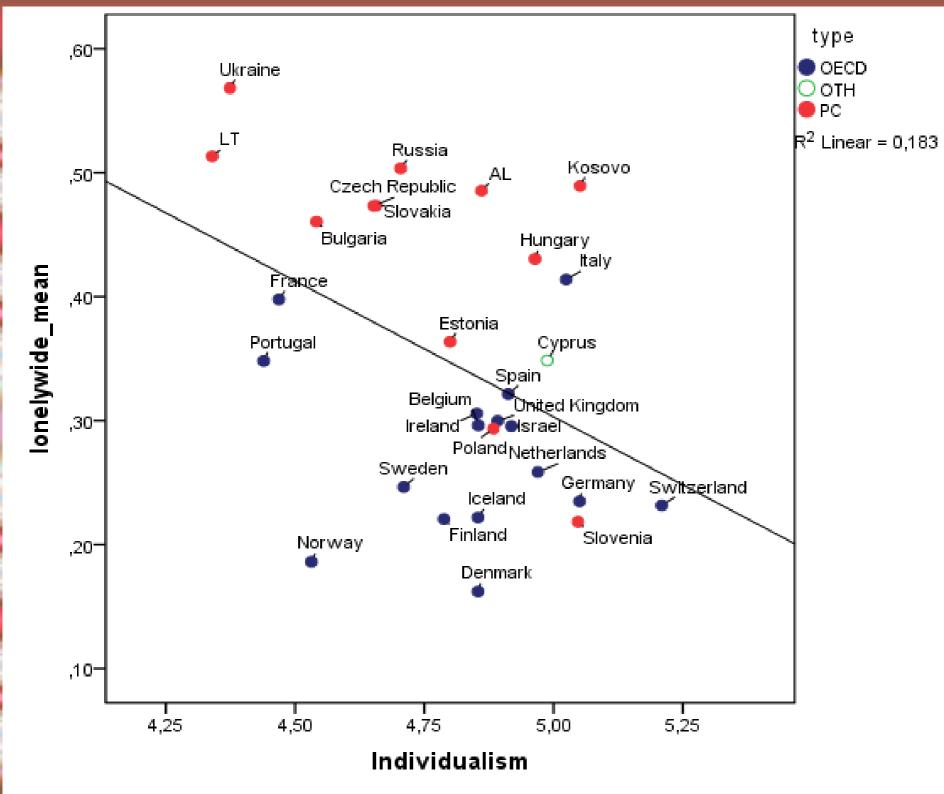
Wider (sociological) loneliness variable has stronger correlations to our predictors

L2 Relationships



% of urban population





Multi-level Logistic Regression results for predicting (wider) loneliness outcome										
	Model 1 (IGLS) All L1 without individualism			With individuali	Model 2 (IGLS) With individualism L1 and L2, plus interactions			3 (IGLS), untry types		
	log odds	S.E.	Odds	log odds	S.E.	Odds	log odds	S.E.	Odds	
constant	0,322	0,678		4,423	2,034		2,734	1,792		constant
Urbanization rate (L2, centered at 75%)	-0,017	0,007	,98	-0,014	0,007	,99	-0,004	0,006		Urbanization rate (L2, centered at 75%)
Social integration (discuss personal mattters) (0 to 6)	-0,159	0,013	,85	-0,138	0,045	,87	-0,137	0,045	,87	Social integration (discuss personal mattters) (0 to 6)
Social integration (meeting people) (0 to 6)		0,013	,89	-0,164	0,043	,85	-0,162	0,039	,85	Social integration (meeting people) (0 to 6)
marital_widow (ref: living with partner)	1,611	0,059	5,01	1,637	0,059	5,14	1,635	0,059	5,13	marital_widow (ref: living with partner)
marital_divorced	1,089	0,056	2,97	1,129	0,056	3,09	1,128	0,056	3,09	marital divorced
never married	0,835	0,050	2,30	0,863	0,050	2,37	0,862	0,050	2,37	never married
no child (ref: child at home)	0,033	0,662	-,	0,003	0,663		0,002	0,663	_,	no_child (ref: child at home)
child but gone	-0,061	0,662		-0,08	0,662		-0,087	0,662	+	child but gone
Ethnic minority	0,393	0,002	1,48	0,404	0,002	1,50	0,4	0,002	1,49	Ethnic minority
uemployed, actively looking for job		0,007	,,,,,,,,,,,,,,,,,,,,,,,,,,,,,,,,,,,,,,,	0,082	0,007	,,,,,,,,,,,,,,,,,,,,,,,,,,,,,,,,,,,,,,,	0,086	0,007	.,	uemployed, actively looking for job
uemployed, not actively looking for iob	0,274	0,108	1,32	0,002	0,109	1,30	0,000	0,109	1,31	uemployed, not actively looking for job
income	-0,11	0,007	,90	-0,108	0,007	,90	-0,108	0,007	,90	income
big city	0,175	0,007	1,19	0,184	0,007	1,20	0,183	0,007		big city
religiousattend	0,027	0,04	1,03	0,022	0,04	.,	0,022	0,04	-,	religiousattend
Age (Centered at 48)	0,019	0,012	1,00	0,022	0,005	1,02	0,022	0,012	1,02	Age (Centered at 48)
age_square	0,013	0,000	.,	0,021	0,003	.,	0,021	0,000		age_square
female	0,077	0,034	1,08	0,073	0,034	1,08	0,073	0,034	1,08	female
L1 Individualism (0 to 5)	0,011	0,001	.,	-0,168	0,034	,85	-0,168	0,034		L1 Individualism (0 to 5)
L2 Individualism (0 to 5)				-0,717	0,397	,	-0,401	0,341	,	L2 Individualism (0 to 5)
L1 Individualism X	I			-0,111	0,007		-0,101	0,011		L1 Individualism X discuss_personal_matte
discuss_personal_matters	i			-0,004	0,011		-0,004	0,011		rs
L1 Individualism X meeting_people				0.012	0.01		0,012	0,01		L1 Individualism X meeting_people
PC (vs. OECD)		4					0.517	0,01		PC (vs_OECD)
10(10.0202)		+	+	1						
Random Part		+	+	1					+	Random Part
Level: cntry		+'	+	<u> </u>				+		Level: cntry
cons/cons	0,117	0,038	1,12	0,093	0,031	1,10	0,057	0,02	+	cons/cons
Condreshe		0,000	1,12	0,000	0,001	1,10	0,001	0,02	+	consicons
DIC (run using MCMC):	21937	'	+	21871			21873	+	+	DIC (run using MCMC):
Units: individuals	19673	+	+	19673			19673	+	+	Units: individuals
Units: cntry	21	+'	+	21			21	+	+	Units: cntry
onito. only	<u> </u>	·				L	<u> </u>			Onito: only

Initial Findings

- Individualism diminishes loneliness, but the effect is additive. It does not cancel out objective social isolation.
 - There are remaining «big city» effects at the individual level, but not at the country level.
 - Individualism explains effect of religious attendance.
 - A large unexplained post-communist effect remains. (demoralization, nihilism, ideological collapse? Social trust?)

Next Steps

Add I1 and I2 individualism interaction effect

- Will use 2-3 indicators for individualism
- Looking for additional L1 relevant ESS variables (internet usage? Hobbies?)
- Connected to longer-term ethnographic study, NYC-Moscow, Tokyo?

Comments, suggestions, Questions?