The Effect of Particularism on Corruption: Micro-level Evidence from European Countries

Valentina Rotondi Luca Stanca

UCSC Milano University of Milano-Bicocca

November 10, 2014



- Motivation
- 2 Theory
- Methods
- 4 Results

Key message

- Determinants of corruption at individual level
- Particularism vs Universalism
- Effect of particularism on corruption

- Motivation
- 2 Theory
- Methods
- 4 Results

Motivation

- Corruption detrimental for economic and social development (Spector, 2005)
- Only few studies investigate micro-level determinants of corruption (Dong et al., 2012)
- Cultural economics: importance of cultural traits and personal values for economic outcomes (i.e. Alesina and Giuliano, 2007, 2009; Guiso et al., 2006, 2009; Tabellini, 2008)
- Harris (2007): indicators of strong ties, family orientations and particularized trust are associated with significantly higher corruption.

Definition of Particularism

Parsons and Shils (1951):

 Universalism implies that correct behavior can be defined and always be applied while particularism implies that relationships come ahead of abstract social codes

- Motivation
- 2 Theory
- Methods
- 4 Results

Theoretical Model

- Risk neutral agents randomly meet for the provision of a good having the option to engage in bribery
- Equal number of private citizens and public officials (N=1)
- Each agent can be either particularist or universalist.
- Each agent knows his type but does not know the type of the agent with whom he will interact.
- Each agent knows that citizens can be particularists with probability γ and universalists with probability $(1-\gamma)$, while public officials can be particularists with probability π and universalists with probability $(1-\pi)$

Cost of violating social norm of no corruption:

$$C_c = C_c(\mu, \theta, C) = S_c C = \frac{\mu}{\theta} C \tag{1}$$

$$C_p = C_p(\varepsilon, \theta, C) = S_p C = \frac{\varepsilon}{\theta} C$$
 (2)

 μ and $\varepsilon :$ subjective sensitivity to the social norm, uniformly distributed on [0,1]

 $0 < \theta \le 1$: perception of corruption

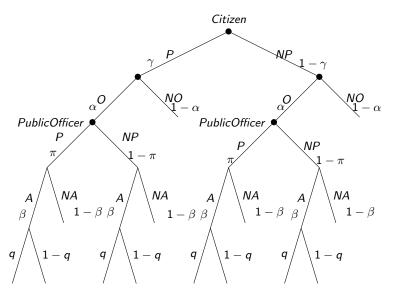
C: perceived cost imposed by corruption on society.

C = L if particularist (with probability π and γ)

C=H if universalist (with probability $(1-\pi)$ and $(1-\gamma)$)

 Authorities conduct controls, probability of detection (q) and penalty (G) for both agents

Figure: Extensive Form Game



III: Bargaining over bribe size

• B is determined by Nash bargaining:

$$\max_{B} [K - B - qG - C_c] [B - qG - C_p]$$
subject to
$$K \ge B + qG + C_c$$

$$B \ge qG + C_p$$
(3)

From (3), equilibrium bribe:

$$B^* = B^*(K, C_p, C_c, \gamma, \pi) = \frac{1}{2} [K - C_c + C_p]$$
 (4)

- With $\frac{\delta B^*}{\delta C_0}>0$, $\frac{\delta B^*}{\delta K}>0$, and $\frac{\delta B^*}{\delta C_0}<0$
- ullet $rac{\delta B^*}{\delta \pi} < 0$ and $rac{\delta B^*}{\delta \gamma} > 0$



II: Public Officials


- Public official corruptible if positive net gain from corruption
- Given $C_p(\varepsilon, \theta, C)$, public officials with lower value of ε accept bribes
- Critical ε^* which makes public official indifferent:

$$\varepsilon^* = \theta \left[\frac{K - 2qG - C_c}{(1 - \pi)H + \pi L} \right]$$
 (5)

II: Public Officials

• Given uniform distribution of ε , probability of accepting bribe:

$$\beta = \int_0^{\varepsilon^*} f(\varepsilon) d\varepsilon = \varepsilon^* = \theta \left[\frac{K - 2qG - S_c((1 - \gamma)H + \gamma L)}{(1 - \pi)H + \pi L} \right]$$



$$\frac{\delta\beta}{\delta q} < 0$$
 $\frac{\delta\beta}{\delta S_c} < 0$

$$\frac{\delta \beta}{\delta S_c} < 0$$

$$\frac{\delta\beta}{\delta K} > 0$$

$$\frac{\delta\beta}{\delta\pi} > 0$$

$$\frac{\delta\beta}{\delta\theta} > 0$$

$$\frac{\delta\beta}{\delta\gamma} > 0$$

I: Citizens

- ullet Citizens internalize eta and make a decision without knowing size of B
- Collusion occurs iff $0 < \varepsilon < \varepsilon^*$.
- Expected bribe:

$$E(B) = \frac{1}{2} \left[K + C_c + \frac{1}{\theta} E(\varepsilon | 0 < \varepsilon < \varepsilon^*) ((1 - \pi)H + \pi L) \right]$$
where $E(\varepsilon | 0 < \varepsilon < \varepsilon^*) = \frac{\varepsilon^*}{2}$

I: Citizens

Expected bribe:

$$E(B) = \frac{3}{4}K - \frac{3}{4}C_c - \frac{1}{2}qG \tag{7}$$


Citizen will offer a bribe if:

$$K - E(B) - qG - \frac{\mu}{\theta}((1 - \gamma)H + \gamma L) > 0$$
 (8)

- Using (7) in (8), we obtain μ^*
- Probability of offering bribe:

$$\alpha = \int_0^{\mu^*} f(\mu) d\mu = \mu^* = \theta \left[\frac{K - 2qG}{(1 - \gamma)H + \gamma L} \right]$$
 (9)

With $\frac{\delta \alpha}{\delta \gamma} > 0$, $\frac{\delta \alpha}{\delta q} < 0$, $\frac{\delta \alpha}{\delta G} < 0$, $\frac{\delta \alpha}{\delta \theta} > 0$ and $\frac{\delta \alpha}{\delta K} > 0$



Testable Predictions

- Particularism increases probability of offering bribe
- Perceived corruption increases probability of offering bribe
- Corruption deterrence decreases probability of offering bribe
- Note that, if we reverse the game, particularism does not affect the probability of being asked for a bribe.

- Motivation
- 2 Theory
- Methods
- 4 Results

Data Description

- European Social Survey (ESS) edition 3.2 (2/2/2011)
- 26 nations, 49,066 individuals over 2004-2006
- Two key questions on bribery:
 - 1 How often have offered a bribe in the last 5 years
 - When the last 5 years
 When the last 5 years
- Re-coded into binary outcomes (ever offered or ever been asked for a bribe)

Particularism

 How important to be loyal to friends and devote to close people - how important to follow rules (> median of weighted sample)

AND

Closure towards immigration (> median of weighted sample)

Key variables, summary statistics

Table: Summary statistics

Variable	Mean	Std. Dev.	Min.	Max.	N
Offered	0.017	0.128	0	1	45503
Being Asked	0.046	0.21	0	1	43074
Particularism	0.503	0.497	0	1	41750
Government Efficiency	1.41	0.645	0.02	2.13	46955
Corruption Index	1.4	0.847	-0.33	2.59	46955

Methods

- Probit
- IV
- Matching

- Motivation
- 2 Theory
- Methods
- 4 Results

Table: Probability of offering a bribe

	Offered bribe	
Particularism	0.004**	
Corruption Index	-0.006***	
Government Efficiency	0.022	
Honesty	-0.002***	
Trust in the legal system	-0.001*	
Trust	-0.000	
Trust public officials	-0.003***	
Social Meetings	0.000	
Friends Support	0.004***	
Demographic controls	X	
Standard Literature Controls	X	
Observations	20409	

^{*} p < 0.10, ** p < 0.05, *** p < 0.01. Probit estimates (marginal effects)

Table: Probability of offering a bribe: robustness

	(1)	(2)	(3)	(4)
Particularism	0.003**	0.003**	0.003**	0.004**
Standard Controls	Χ	Χ	X	X
Trust Variables	Χ	Χ	X	X
Personal Values		Χ	X	X
Political Participation			X	X
Social Capital			X	X
Country dummies	Χ	Χ	X	
Govt Eff. and CI				X
Observations	25438	25137	20014	20409

^{*} p < 0.10, ** p < 0.05, *** p < 0.01. Probit estimates (marginal effects)

Table: Probability of being asked for a bribe

	Been asked for bribe
Particularism	0.000
Corruption Index	-0.021***
Govt Efficiency	-0.030
Honesty	-0.005***
Trust in the legal system	-0.002*
Trust	-0.000
Trust public officials	-0.013***
Social Meetings	0.000
Friends Support	0.009***
Demographic controls	X
Standard Literature Controls	X
Observations	20409

^{*} p < 0.10, ** p < 0.05, *** p < 0.01. Probit estimates (marginal effects)

Table: Probability of being asked for a bribe: robustness

	(1)	(2)	(3)	(4)
Particularism	-0.001	-0.001	-0.001	0.000
Standard Controls	Χ	Χ	X	X
Trust Variables	Χ	Χ	X	X
Personal Values		Χ	X	X
Political Participation			X	X
Social Capital			Χ	X
Country dummies	Χ	Χ	Χ	
Govt Eff. and CI				X
Observations	25438	25137	20014	20409

^{*} p < 0.10, ** p < 0.05, *** p < 0.01. Probit estimates (marginal effects)

Addressing Causality: IV (1)

Table: Instrumental Variable Regression

	(1)
	Offered
First Stage	
Particularism	
Important to care for nature	-0.000367 ***
Standard Controls	X
Second Stage	
Offered	
Particularism (d)	0.005 *
Standard Controls	X
Observations	20567

Marginal effects;

(d) for discrete change of dummy variable from 0 to 1

^{*} p < 0.10, ** p < 0.05, *** p < 0.01



Addressing Causality: IV (2)

Table: Instrumental Variable Regression

	(1)
	Offered
First Stage	
Particularism	
Modern science to solve environmental problems	-0.000138 ***
Important to care for nature	-0.000363 ***
Standard Controls	Χ
Second Stage	
Offered	
Particularism (d)	0.005 **
Standard Controls	X
Observations	20567
	·

Marginal effects;

(d) for discrete change of dummy variable from 0 to 1



Addressing Causality: Matching

Table: Matching

	Nearest Neighbor	Kernel
Propensity Score 1	0.003**	0.003***
Propensity Score 2	0.003*	0.003***
Propensity Score 3	0.002*	0.003*
Propensity Score 4	0.002*	0.003*

Conclusions

- Positive and significant effect of particularism on probability to offer a bribe
- Robust to different specifications and statistical techniques
- No effect on probability to be asked for a bribe
- Reducing particularism effective mechanism to reduce corruption