# Parenthood and life satisfaction. Russia in comparative perspective

### Małgorzata Mikucka

UCL, Louvain-la-Neuve & LCSR, HSE Moscow



November 10<sup>th</sup>, 2014
The 4th LCSR International Annual Research Conference

# Children = happiness?







# Consistent picture for UK, DE, & CH



### German SOEP




### British Household Panel Study



Source: Myrskylä & Margolis (2012)

### Swiss Household Panel



Source: Rizzi & Mikucka

# Everything is clear!



Thank you for your attention! mikucka.m@gmail.com

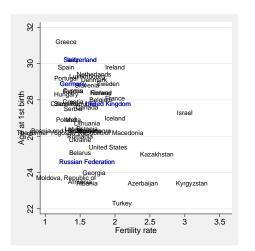
## Problem?



Are we all really (like) Western Europeans?

### The case of Russia





young parenthood

low overall fertility combined with low childlessness

limited fertility at higher levels of parity

## Questions



How do children contribute to life satisfaction in Russia?
Anticipation effect?
Strong increase at 1st birth for women?
Subsequent decline?

Under which conditions?

More educated?

Older at birth?

In stable relationships?

Better off economically?



## Why bother?





CAN I CALL YOU BACK IN FIVE YEARS?

effects on fertility

conditions for parenthood for specific groups

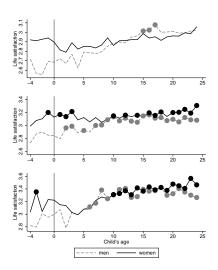


- ▶ 16 waves (II Stage of the program), initiated in 1994
- ➤ To what extent are you satisfied with your life in general at the present time?
  - 5 fully satisfied, 1 not at all satisfied
- fixed effect models comparing well-being of (prospective) parents over time (no comparison with non-parents)

Are Russians (like) Western Europeans?

# Are Russians (like) Western Europeans?





# Summing up (1/2)

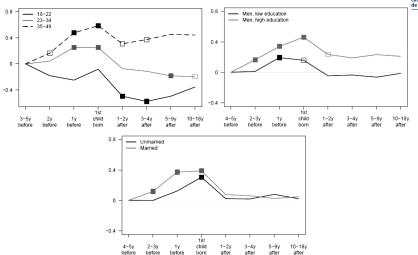


- anticipation effect and peak at the first birth are missing
- some occur at the 2nd birth
  - → is the second child the first child of choice in Russia?
- increase at older ages of the child

## Older, educated, married







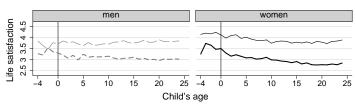
Source: Myrskylä & Margolis (2012)

## Older?

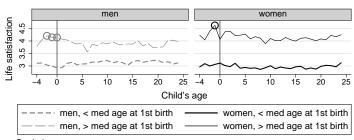




#### First child:



#### Second child:



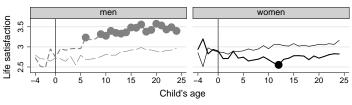
Graphs by group

### Educated?

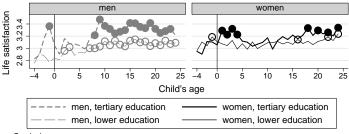




#### First child:



### Second child:



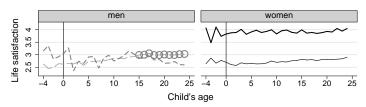
Graphs by group

## In stable relationship?

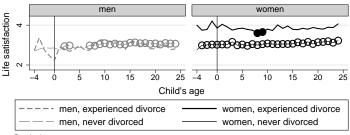








### Second child:



Graphs by group

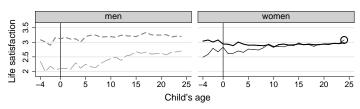


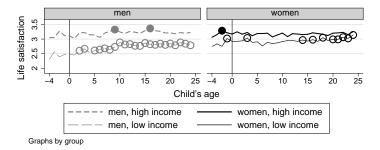
### Wealthier?











# Summing up (2/2)



### As expected:

- positive effect among parents older at 1st birth BUT 2nd birth!
- more positive trajectory among higher educated men

### Specific for Russia:

 significant increase of life satisfaction for those in stable marriages, poorer (also away from big cities)

### **Conclusions**



### Some similarities, but overall different pattern:

- the second child is the child of choice?
- 'traditional' parenthood pattern (child as an investment?) among the poorer, not divorcing residents of provincial Russia

malgorzata.mikucka@uclouvain.be
Thank you!

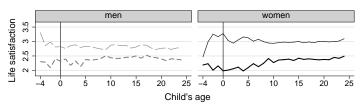


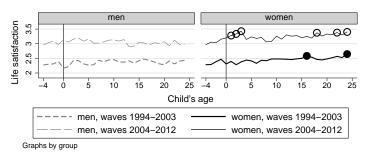
## Change over time





#### First child:



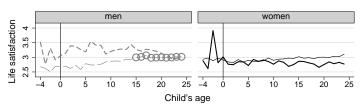


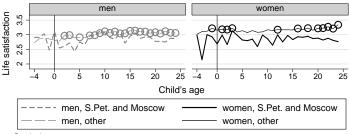
### Cities





### First child:





### Ethnic differences





#### First child:

