

The Effects of Generational Ties on Justice Attitudes (New Project)

Zsófia Ignácz, PhD Candidate (Humboldt Universität zu Berlin)





Scope of the Presentation

Justice Attitudes toward the Wage Distribution

Indicators for voting behavior, unemployment motivation, life satisfaction

The post-socialist puzzle

- Structuralist (Wegener and Steinman 1995, {Kelley and Evans 1993, Osberg and Smeeding 2006) VS. Culturalist (Hadler 2005, Gijsberts 2002)
- Method of unexplained variance
- Inconclusive evidence

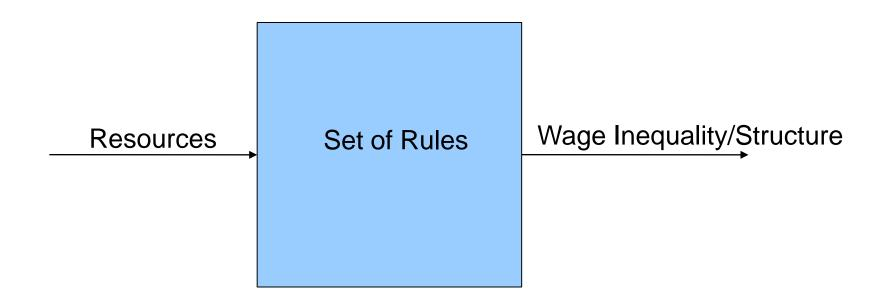
Rephrasing the culturalist-structuralist question: Current situation or cultural/socialist baggage?







Definitions



Legitimacy of the WAGE DISTRIBUTION





Theoretical Considerations (The mechanism)



Predictors of Justice Attitudes

Individuals have a yardstick for considering a phenomenon just or not

Justice ideologies (Wegener and Liebig 1995, 2011)∼ Dominant ideology theory (Abercrombie et al 1978)

Belief in a Justice World (Jost, Lerner 1981)

Tunnel Effect

(Hirschmann and Rothschild 1973)

- Social status ~ Individual stuck in a traffic jam in the tunnel
- Dissatisfaction grows if one doesn't get ahead, while others do
- Legitimacy (acceptance) of the system is weakened parallel with dissatisfaction



How does transition change these mechanisms?

Assumption: differences before and after the transition



Mechanisms after Transition

Tunnel Effect

- New tunnel effect, with different mobility rules
- Comparison of "socialist" tunnel and "capitalist" tunnel leads to grievance?

Life course studies differentiate between chances for generations, depending on age at transition (Diewald et al 2006, Kolosi and Tóth 2008)







Generations as Proxy (I)

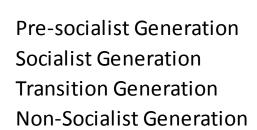
[...] the social phenomenon 'generation' represents nothing more than a particular kind of identity of location, embracing related 'age groups' embedded in a historical-social process. (Mannheim [1923] 2000: 291)

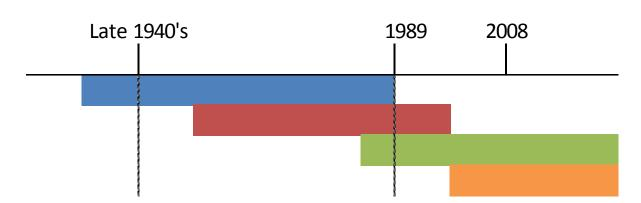
- Generation embody the collective experience of a given age group at a given timepoint
- 1. Stepping into the labor market at the same time with same socio-economic environment
- 2. Being at a given age at the time of transition





Generations as Proxy





H. There is a difference between the Generations Country dependent!



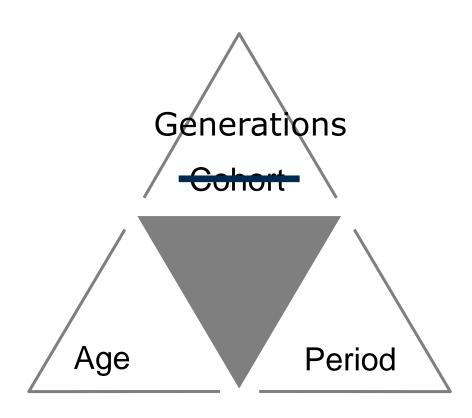


Methodological Considerations





Measuring Generations







Research Design





Data

Several countries Panel data or timeseries-like data Variables to measure: justice attitudes

International Social Justice Project

- International research project, national representative
- Countries: GDR (N=4437), Hungary (N=4120),
 Czech Republic (N=3500)
 - Commons socialist histroy three different development after transition
 - 4 waves for each country





Analytical Framework

Dependent Variable

Justice Profiles

	Just Outcomes	Unjust Outcomes
Just Rules	(1) Legitimate	(2) Partial Legitimate by Rules
Unjust Rules	(3) Partial Legitimate by Outcomes	(4)Illegitimate

Ignácz, forthcoming





Analytical Framework

Dependent Variable

Justice Profiles

Independent Variables

- Defining Generations for each country
- Age (as continuous)
- Waves (Dummy, 1991 as reference)

Controll Variables

- Gender
- Education
- Employment
- Hhold Income



Preliminary AnalysisCase of Hungary

MULTINOMIAL LOGISTIC REGRESSION -JUSTICE PROFILES (HUNGARY) -ODDS RATIO

WIDETINGWIAL LOGISTIC NEGRESSION -JUSTICE PROFILES (HUNGARY) -ODDS NATIO				
	ILLEGITIMATE in contrast with			
Contrast to Categories	Legitimate	Partial Legitimate by Rules	Partial Legitimate by Outcomes	
Disappearing Gen. ¹	0.753	0.560	2.358	
Status Shifters ¹	1.385	0.645	1.334	
Transitional Gen ¹	1.383	0.682	1.415	
Young Adults ¹	2.935	0.711	0.852	
Age	0.975	1.013	0.984	
1996 ²	0.394***	1.005	0.441***	
2005 ²	0.207***	0.305***	0.417***	

0.505**

1.235

1.072*

0.853

1.002

0.562**

1.039

0.325***

0.990

1.003

2008².....

Gender (Male=0).....

Education.....

Employment.....

0.403**

1.124

1.189***

1.399

Hhold Income..... 1.014*** AIC

^{5554.295}

^{***} p<0.001, ** p<0.01, * p<0.05, 1 : "Non-socialist" as reference cat., 2 : "1991" as reference cat.



Summary of Analysis

"Tunnel" experiences not distinct for each Generation

- Educational background already import for mobility from the consolodition period of the 1960s
- It's more that the environment and the predictability of the socio-economy environment changes

Generations and age have an insignificant effect

- But the years (compared to 1991) change significantly
- All OddRatios <1 \sim in later years more likely individuals consider WD illegitimate

Hungarians do not seem to have "socialist" baggage



Questions and Further Steps

Limitations of the Studay

- Answering what I am asking?
- Hhold income and employment: significant percentage of missing variables

Future for the Paper

Same analysis with Germany and the Czech Republic

Future for the Project

Variation of values by generation (another paper)



Thank you for your attention!

zsofia.ignacz@sowi.hu-berlin.de





Generations in Hungary

Generation	Born in	Entry into the Labor Market in (approx)	Age at Transition is
Disappearing Gen.	1935 or earlier	Early 1950s	55 years or older
		Transition to Socialism	
Status Shifters	1936-1950	Late 1950s - 1960s	41 to 54 year olds
		Early Consolidation Period	
Transitional Gen.	1951-1963	1970s	28 to 40 year olds
		Established Reform Socialism	
Young Adults	1962-1968	1980s	21 to 27 year olds
		Establ. Reform Socialism/Pre-transitional Period	
Fresh Starters	1969 or later	1990s and later	20 year olds or younger
		Transitional Period and beyond	

Kolosi and Tóth 2008



Multinomial Logistic Regression – Justice Profiles (Hungary) – Odds Ratio

ILLEGITIMATE in contrast with

Contrast to Categories	Legitimate	Partial Legitimate by Rules	Partial Legitimate by Outcomes
Disappearing Gen. ¹	1.709	0.537	1.793
Status Shifters ¹	1.275	0.651	1.340
Transitional Gen ¹	1.305	0.663	1.426
Young Adults ¹	0.708	0.699	0.842
Age	0.976	1.015	0.983
1996 ²	0.350***	0.981	0.400***
2005 ²	0.192***	0.309***	0.407***
2008 ²	0.413**	0.528*	0.651**
Log Likalihaad			

Log-Likelihood -3484.9***

AIC 49832.393

^{***} p<0.001, ** p<0.01, * p<0.05, 1: "Fresh Starters" as reference cat., 2: "1991" as reference cat.